INTENSIVE CAIR UNIT



Specification Dry Rotary Claw Vacuum Pump

Duplex Vertical "Tank-Over" 3, 4, 5.4, 6.4,7.5 & 8.7 HP #3308 Rev 10/01/14

Page 1 of 2

Description:

NFPA 99 compliant duplex dry rotary claw medical vacuum package. One piece "tank-over" system is designed for single point connections. All systems are thoroughly tested prior to shipping. This system ships with:

- Inlet and discharge threaded flex connectors
- Hard copy and CD of O&M manuals

Package Details:

Duplex medical vacuum system, consisting of two continuous duty, dry rotary claw, air cooled vacuum pumps. The vacuum pumps, vacuum receiver and control panel shall be factory assembled in a one piece package, pre-plumbed and pre-wired for single point connections. The package includes: 5.0 micron inlet filters, vibration isolation feet under each pump, exhaust and intake manifold plumbing with flexible metal vibration isolators, pump isolation valves, sight gauge, 3-valve bypass, and main system shutoff valve with flexible metal isolator for connecting to piping system. The package meets or exceeds NFPA 99 current edition.

Dry Rotary Claw Vacuum Pump:

Each medical vacuum pump shall be a non-contact, friction free dry rotary claw. The direct shaft-driven claws generate vacuum efficiently and economically, are ideal for WAGD applications, and have a long service life. No lubrication or sealing fluid shall be required inside the vacuum chamber resulting in low maintenance service and cost. In comparison to other vacuum technologies, they offer safe and reliable operation at fairly low noise levels. The rotary claw shall be a single stage, positive displacement, continuous duty type vacuum pump, capable of operating continuously through its full range up to 28.4" Hg. Each vacuum pump shall be equipped with an inlet check valve, anti-suck back valve, and vacuum inlet filter with a 5.0 micron replaceable element. Each vacuum pump is air cooled and no water shall be required for normal operations.

Electric Motor/Drive:

Each vacuum pump shall be direct driven by a 3,600 RPM C-face, totally enclosed, fan cooled, TEFC electric motor. Motor shall be 208-230/460 volt, three phase with a service factor of 1.15.



Vibration Isolation:

Each pump and motor assembly shall be mounted to the base frame/tank with seismically restrained vibration isolators.

Vacuum Receiver:

The tank shall be constructed in accordance with A.S.M.E. standards and shall be equipped with 3 valve by-pass piping, vacuum gauge, double valve drain system and sight gauge.

Standard Control Panel:

The system includes a duplex control panel in a NEMA 12 enclosure. The control panel is UL 508 listed and is designed to operate an NFPA 99 compliant medical vacuum system. The panel includes: individual through-the-door disconnects for each motor, motor circuit breakers, magnetic starters, adjustable motor overload protection, dual control voltage transformers, alternating circuit, hand-off-auto switches, auto/lead pump selector switch, power on light, high temperature lights, transformer failure light, pump run lights, vacuum switches and alarm contact connection points. The control panel will start up immediately after power failure and no boot-up time is required.

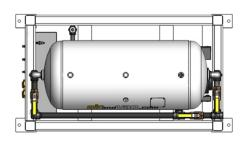
Optional:

- Galvanized tank.
- Touch-Screen Interface Control System (HMI/PLC) with built-in ethernet, system monitoring, maintenance alerts and multiple protocols for facility automation systems.

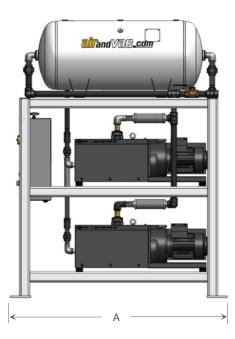
allandV@G__com


1954 Friendship Drive, Suite 103, El Cajon CA 92020 ~ 619.562.3060 or 800.743.8280 ~ Fax: 619.562.3145 ~ Email: aav@airandvac.com ~ Web: www.airandvac.com

Dry Rotary Claw Vacuum Package Duplex Vertical Mount "Tank-Over" 3, 4, 5.4, 6.4, 7.5 & 8.7 HP



There are recommended minimum clearances for equipment maintenance and ventilation. Please contact us at 800-743-8280 for more information.







SHOWN: Duplex 4HP, 60 gallon, vertical "tank-over" stack mount, standard dry rotary claw configuration.

NFPA Compliant Medical Vacuum Package - Technical Data																
	Tank	HP		SCFM @19" HG (1,2		dB(A) (3)	A) ⑶ System FLA		вти	Dimensions			NPT	NPT	Weight	
Model Number	Gals	each	pkg	each	pkg	Level	208V	230V	460V	HR	Α	в	С	In	Out	(LBS)
V78M-DSD-2TS	60	3.0	6.0	21.0	21.0	70	22	21	10	7,633	63.5	34.5	82.0	1.25	1.00	2,040
V78M-DSI-2TS	60	4.0	8.0	29.0	29.0	79	29	26	12	10,178	63.5	34.5	82.0	1.25	1.00	2,045
V78M-DSU-2TS	60	5.4	10.8	38.0	38.0	79	37	32	16	12,722	63.5	34.5	82.0	1.25	1.00	2,045
V78M-DSS-2TS	60	6.4	12.8	52.0	52.0	79	42	37	19	16,284	63.5	34.5	82.0	2.00	2.00	2,150
V78M-DSF-2TS	60	7.5	15.0	65.0	65.0	79	53	45	23	19,083	63.5	34.5	82.0	2.00	2.00	2,140
V78M-DST-2TS	60	8.7	17.4	77.0	77.0	83	60	52	26	22,137	63.5	34.5	82.0	2.00	2.00	2,160

1. Vacuum pump data is shown with one pump in reserve. 2. Pump capacities are shown in SCFM (Standard Cubic Feet per Minute). 3. dB(A) levels are shown as only one pump running. 4. Data is shown with equipment running at normal operating conditions with a maximum ambient temperature of 105°.





1954 Friendship Drive, Suite 103, El Cajon CA 92020 ~ 619.562.3060 or 800.743.8280 ~ Fax: 619.562.3145 ~ Email: aav@airandvac.com ~ Web: www.airandvac.com